ΙΜΑΜ History (PBUH)

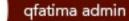
www.qfatima.com

LESSON PLAN

CLASS & DATE	
SUBJECT	QCalendar – 08 Sha'ban at a glance – Imam Husayn ibn Ali (pbuh)
KEY QUESTION	What do you understand when you greet someone with "As Salamun Alaikum"? Is it just like hello?
PREPARATION (RESOURCES YOU WILL NEED TO PREPARE THE LESSON)	PPT Slide 08 Sha'ban at a glance- Imam Husayn bin Ali (pbuh). A4 wudhoo poster. A risala
KEY OBJECTIVE & OUTCOME	Inculcate the habit of beginning a conversation with Salaam. Not to be ashamed to initiate the greeting As Salamun Alaikum.
INTRODUCTION INTRODUCE THE KEY OBJECTIVE TO THE STUDENTS. A MAXIMIM OF 3 KEY POINTS	 Ask the key question and discuss. Look up the terminology Wajib Kifaii in the risala. Look at other examples of Wajib Kifaii.
KEY VOCABULARY	Shaheed, Kerbala, Wudhoo, Freedom, Associate, Greeting, Furoo, Conversation.
THE LESSON/MAIN ACTIVITY (WRITE THE KEY POINTS AND HOW YOU WILL REATE TH. WHETHR YOU WILL USE A DRAWING, PICTURES, YUDEO, OR A PLAY. MAKE IT SUPER INTERESTING. HELP THE STUDENTS UNDERSTAND HOW THE LESSON APPLIES TO LIFE)	 Go through the PPT. Discuss the meaning of Syyedush Shuhada and why was this title given to Imam Husayn (pbuh)? Discuss – Is a person killed in the battlefield called a martyr o can martyrdom be achieved through other means/ acts?
PRACTICAL ACTIVITIES WORKSHEETS, CRAFTS, ARTWORK, RHYMES OR ANTY ACTIVITES THAT WILL HELP UNDERSTAND THE SUBJECT. THESE MUST HELP)	 Complete all the questions in the yellow boxes from the PPT. Arrange the wudhoo steps in order.
ASSESS (REPEAT THE KEY THEME. HAVE A QUIZ OR A DISCUSSION ABOUT THE LESSON)	Complete the Post It Assessment activity.
CONCLUSION	End with dua to assist leaning "RABBI ZIDNEE ILMAN" and Sura Fateha for Marhumeen.

🚫 www.qfatima.com










Download **QBYTES**

IMAM HUSAYN IBN ALI (PBUH)



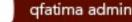
Name:	Husayn
Parents:	Imam Ali (pbuh) &
	Sayeda Fatema Zahra (pbuh)
Titles:	Sayyedus Shuhadaa
Birth:	3rd Sha'ban 4 AH
At:	Madina
Death:	10th Muharram 61 AH Iraq
Buried:	Karbala (Iraq)












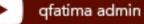
KEYWORDS



- Shaheed
- Wudhoo
- Associate
- Furu Karbala
- Freedom
- Greeting
- Conversation










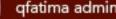


WHOSE WUDHOO IS CORRECT?



- One day in Madina, an old man was performing his wudhoo.
- Imam Hasan (pbuh) and Imam Husayn (pbuh) were also there, and they noticed that the old man was not performing the wudhoo correctly.
- The Imams knew that they had to guide the old man about his mistakes. However, the Imams were only young at the time, and they felt that the old man would be ashamed if he was corrected by young children.






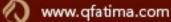




WHOSE WUDHOO IS CORRECT?



- 1. How should the Imams guide the man without hurting his feelings nor making him feel ashamed?
- 2. Name the Furu that the Imams practiced?
- 3. With COVID and the lockdown policy how will you request the elderly to stay indoors without hurting their feelings?









WUDHOO

Put the images below in the correct order.







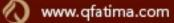




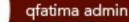

















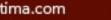
PICTURE ANALYSING

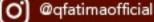


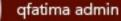
Study the image closely. Answer in your notebooks.

- 1. What is the first thing that comes to your mind?
- Who would you associate this image with? 2.
- Are you FREE ? 3.












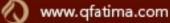


SALAAM

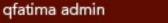


"Do not begin a conversation without first saying Salaam to the person you are talking to". Imam Husayn (pbuh)

- 1. Discuss the above hadith using the words: Mustahab, Wajib, Thawaab, Initiate, Reply. Greeting.
- 2. Did you know replying to Salaam is Wajib Kifaii?
- 3. What is Wajib Kifaii?
- 4. What is the meaning of As Salamun Alaykum?











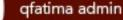
A WORLD FULL OF GREETINGS



- 1. What is the meaning of hello?
- 2. When was the word hello first introduced?
- 3. Who introduced the word hello?
- 4. The image has hello written in many different languages. How many can you spot? (write them down).
- 5. Which one is your favourite greeting?











POST IT

- 1. Set an area of wall space for students to stick little post it notes.
- 2. Students can work in groups, pairs or individually.

