


TALHARMA


TAYAMMUM

www.qfatima.com

Q JURISPRUDENCE LESSON PLAN














KEYWORDS

- Tayammum
- Wajib
- Earth
- Mubah
- Dry
- Qadha
- Strike
- Wipe
- Palm
- Ghusl
- Wudhoo
- Intention



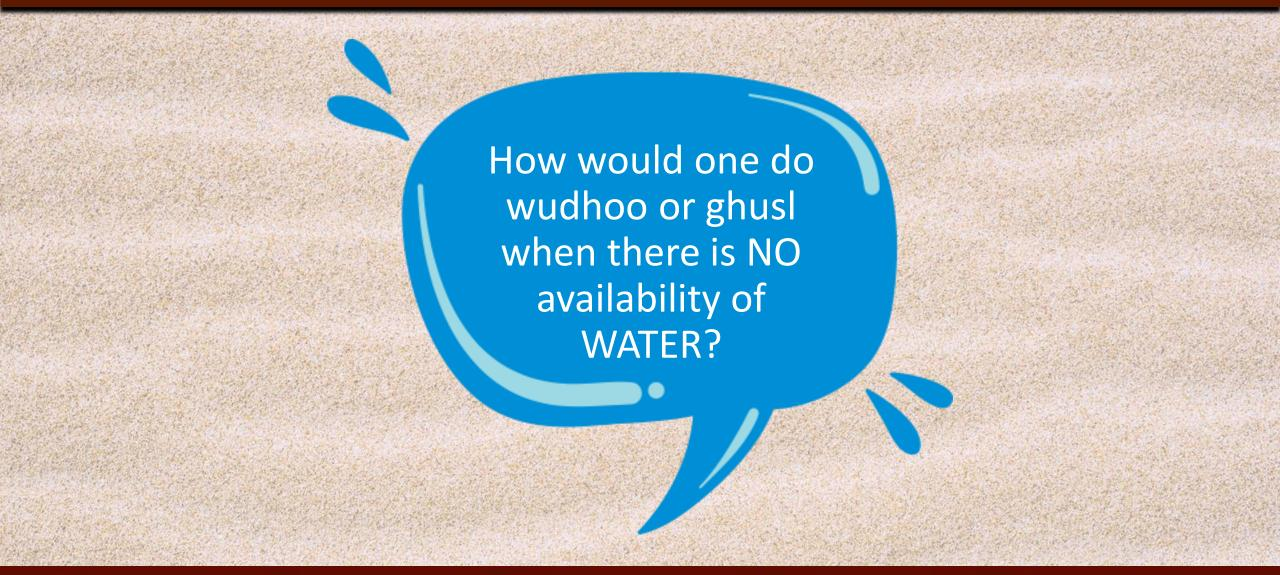









NO WATER















TAYAMMUM IN THE QUR'AN

".... If you cannot find water, take pure earth and wipe your faces and hands with it; Allah does not wish to put you in any difficulty, but He wishes to purify you..." 5:6











TAYAMMUM DEFINITION


In Figh terminology, Tayammum means to wipe the forehead and the back of the hands with earth when Wudhoo and Ghusl are not possible. Tayammum substitutes them.

Tayammum is called Tahara Turbiyya (the tahara of earth)

Wudu and Ghusl are called Tahara Ma'iyya (the tahara of water)







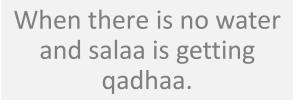






WHEN CAN WE DO TAYAMMUM?







When using water is harmful to your health or life.



When the time left for salaa to be qadhaa is so little that if you do ghusl or wudhoo, your salaa will become qadha.










THINGS ON WHICH TAYAMMUM CAN BE DONE

It must be:

- 1. Tahir
- 2. Mubah
- 3. Dry









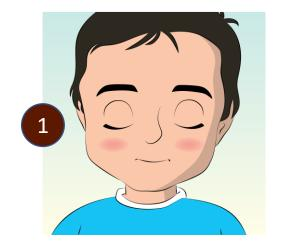






4 things are WAJIB in tayammum:

- 1. Intention (Niyya)
- 2. Striking or keeping both the palms on the object on which tayammum is valid.
- 3. Wiping the entire forehead with the palms of both the hands starting from where the hair of one's head grow down to the eyebrows and above the nose. It is recommended that the palms pass over the eyebrows as well.
- 4. To wipe the back of the right hand with the left hand and then to wipe the back of the left hand with the right hand.




















1. Intention (Niyya)












2. Striking or keeping both the palms on the object on which tayammum is valid.












3. Wiping the entire forehead with the palms of both the hands starting from where the hair of one's head grow down to the eyebrows and above the nose. It is recommended that the palms pass over the eyebrows as well.



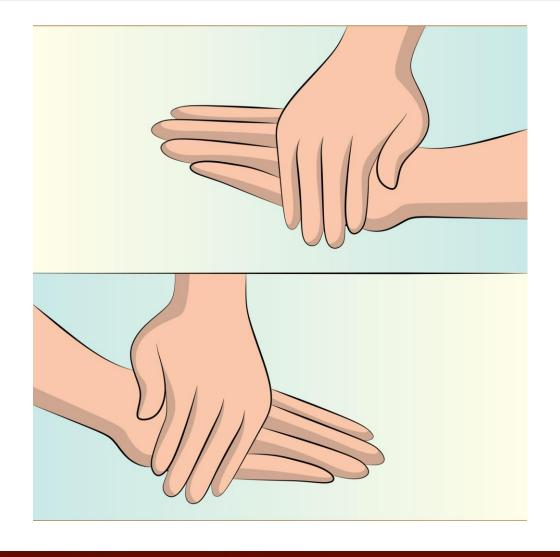








4. To wipe the back of the right hand with the left hand and then to wipe the back of the left hand with the right hand.









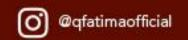


TIME FOR DISCUSSION

The importance of not making Salaa qadha, we have the option of ... Let's discuss













PRACTICAL ASSESSMENT

Demonstrate to your partner how you would perform Tayammum.

You are provided with a Ziplock bag with some dry earth in it, please keep it near where you pray for when you do not have enough time to do wudhoo/ghusl and salaa is getting qadha you can use it to perform tayammum.











RISALA CORNER

Look up the following rules in the Risala:

- Rule 667
- Rule 668
- Rule 669
- Rule 672

Think, Pair and Share –Activity

With your partner:

- Read the above rules.
- Discuss them
- Summarise the above 4 rules.







